



Precautions for evacuation drills on National Disaster Prevention Day

Date: September 21, 2022 (Wednesday)









Purpose:

- To match the "National Disaster Prevention Day" of the Executive Yuan, which simulates what happens during a large-scale earthquake.
- All anti-disaster systems should be activated, and students and teachers should cover themselves in a minute: Drop, Cover, and Hold On.

★To make sure students and teachers are able to build correct anti-earthquake concept and to save one another during an earthquake at the first minute.



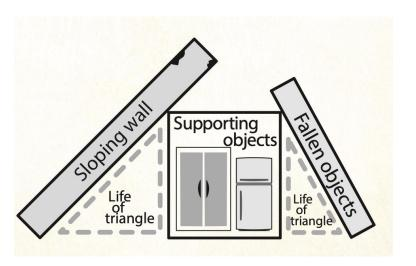




Is it earthquake? What should I do?

- When earthquakes occur, we must take the appropriate immediate actions and pay attention with surrounding environment.
- Use your arms to cover neck and head, lower your body, and keep yourself staying at a safe position to evacuate.

• The primary safe emergency evacuation location is the solid table, if you can't find the solid table then the building wall pillar would be your second option.







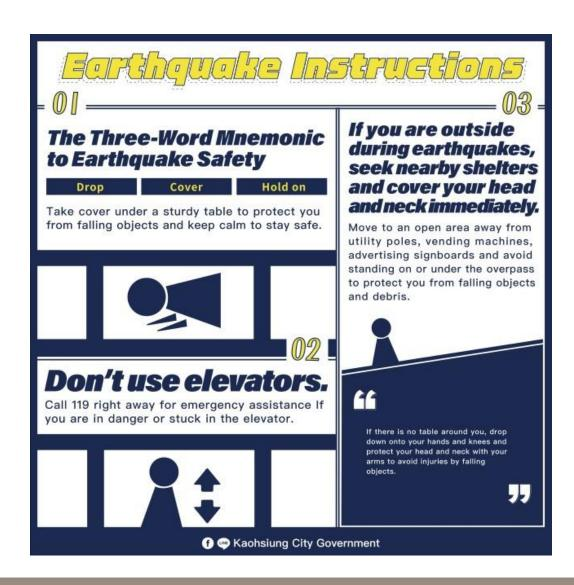




Plan the closest and saftest route

- After the earthquake, your route should stay away from wires and cables as far as possible.
- Be aware of falling objects above you.
- Do not use elevators!!!
- Do not forget to bring your "GO BAG".







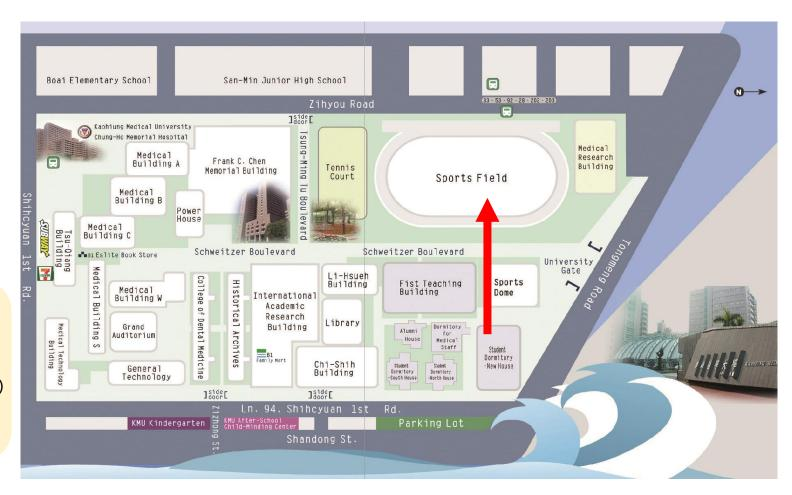




- Do not panic when the earthquake is not severe, cover yourselves on site instead.
- Evacuate to the safe place.
- Protect your head and neck with protective headgears and/or light backpacks.

Emergency Contact

- Police Station: 110
- Fire Bureau: 119
- Campus Security Center: 07-3220809 (24H in Chinese)
- Office of Global Affairs (OGA): 07-3121101 Ext. 2383
- KMU Hospital Emergency Room: 07-3208249







Self-protecting equipment





nutrition bars and snacks





Mask







Extra batteries



First aid kit



personal Documents







Warm clothing



Power Bank



Cash